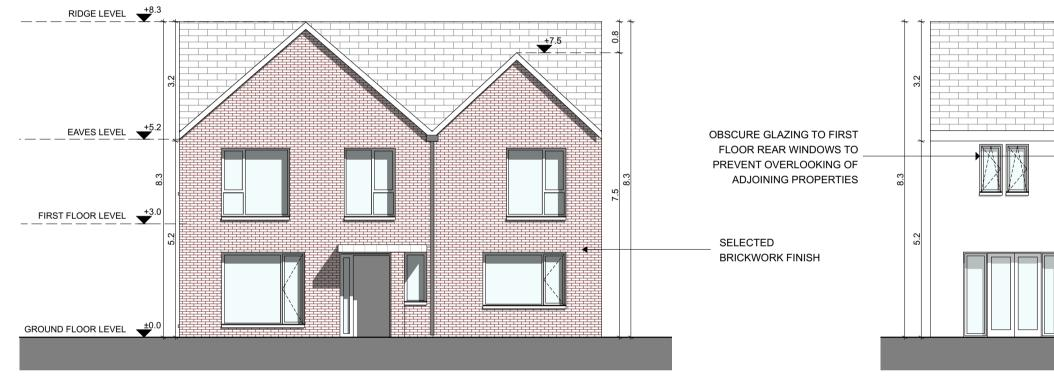


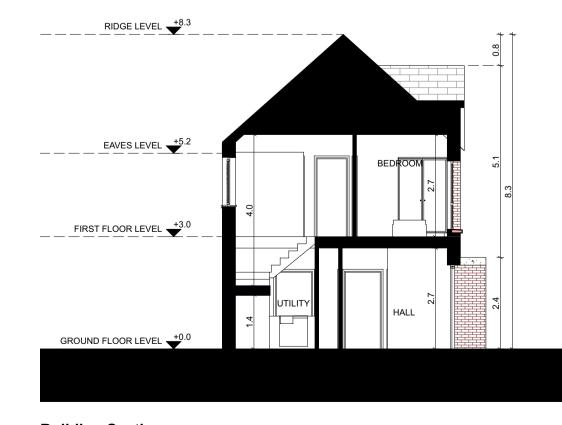
## Ground Floor Plan SCALE 1:100

## First Floor Plan

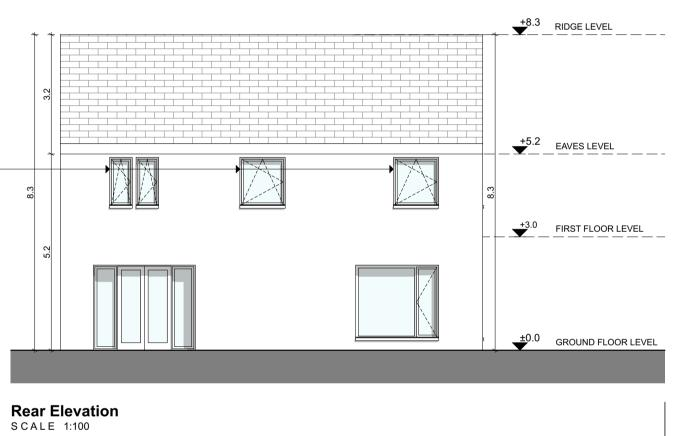


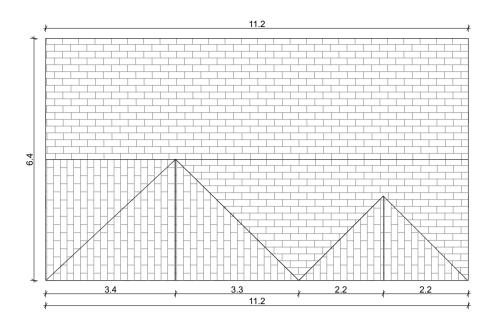
## Front Elevation

House	Type - E1 (C) - Gross Int	ernal Area
Area Type	Proposed Area	DoHPCLG Area Min.
Ground Floor	59.6 m <sup>2</sup>	
First Floor	59.6 m <sup>2</sup>	
Grand Total	119.2 m <sup>2</sup>	92.0 m <sup>2</sup>
Area Type	Proposed Area	DoHPCLG Area Min.
House Type -	E1 (C) - Space Provisio	
Aggregate Bedroom Area	36.8 m <sup>2</sup>	32.0 m <sup>2</sup>
Aggregate Living Area	43.7 m <sup>2</sup>	34.0 m <sup>2</sup>
Main Living Area	21.5 m <sup>2</sup>	13.0 m <sup>2</sup>
	Type - E1 (C) - Storage	
Area Type	Proposed Area	DoHPCLG Area Min.
Storage	6.3 m <sup>2</sup>	5.0 m <sup>2</sup>
-	Finished floor levels to su Orientation Handing of type for each	

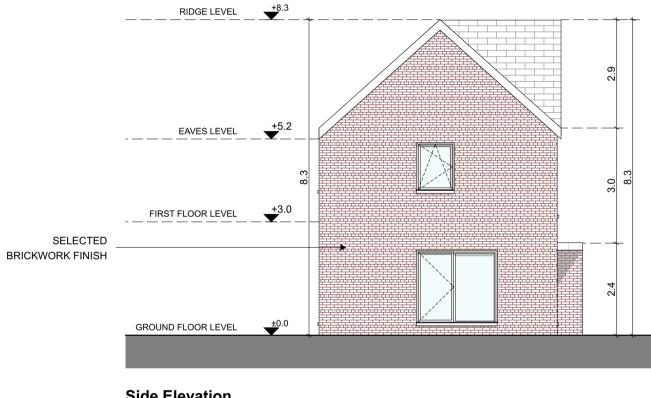


# Building Section









SCALE 1:100

FOR ORIENTATION AND HANDING PLEASE REFER TO SITE PLAN



#### Notes

Do not scale from this drawing.

Use figured dimensions only.

All errors and omissions to be reported to the Architect.

This drawing is to be read in conjunction with relevant consultant's drawings. All dimensions are in millimetres and all levels are in meters to match Datums unless otherwise noted.

This drawing is for planning purposes only and not for construction. This drawing or design may not be reproduced without permission.

NOTES ON FINISHES:	
ROOF:	TO BE FINISHED IN SLATE OR CONCRETE ROOF TILES IN SELECTED COLOUR OR SIMILAR APPROVED
WALLS:	SELECTED CLAY BRICKWORK WHERE INDICATED OTHERWISE SELECTED SELF-COLOURED RENDER
JOINERY:	ALL WINDOWS AND DOORS, FRAMES AND LEAFS TO BE ALUMINIUM POWDER COATED TO APPROVED COLOUR OR UPVC OR PAINTED TIMBER TO APPROVED COLOUR. OBSCURE GLAZING WHERE INDICATED TO SENSITIVE WINDOWS.
RAINWATER GOODS:	GUTTERS, DOWNPIPES AND FIXINGS TO BE uPVC OR ALUMINIUM POWDER COATED TO SELECTED COLOUR TO MATCH ROOF SLATES.

